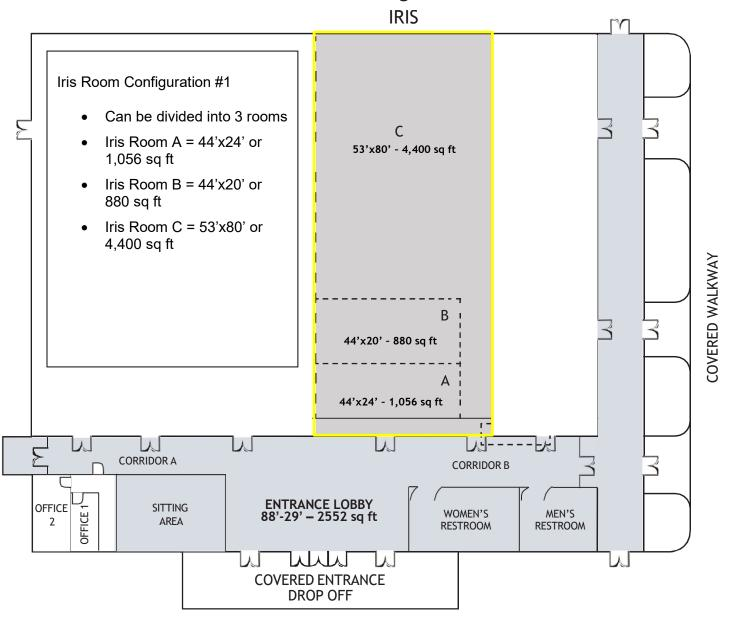
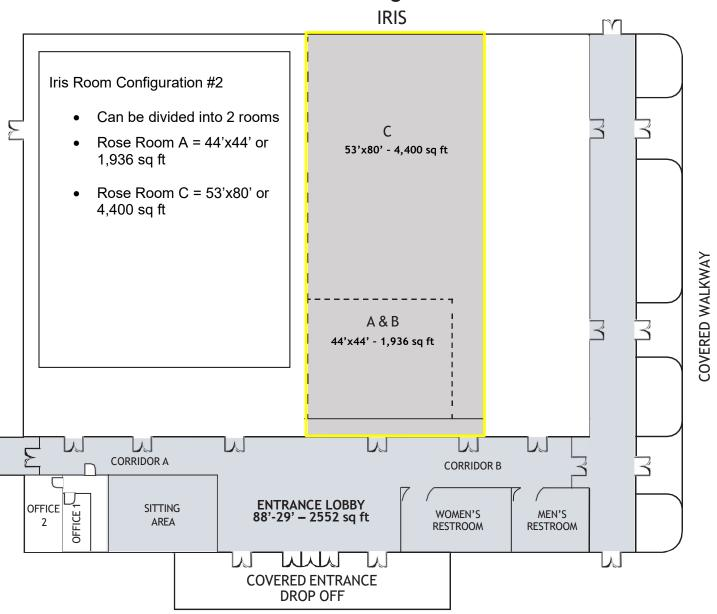


## Iris Room Diagram #1



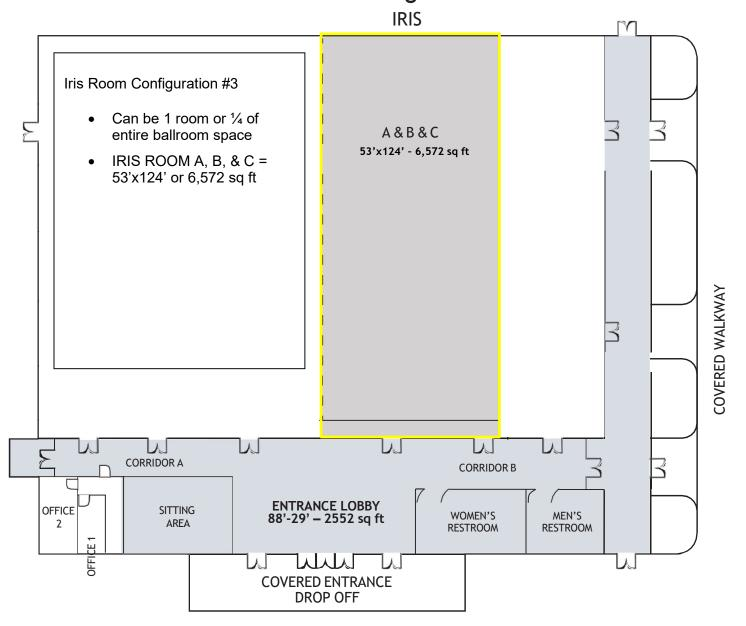


## Iris Room Diagram #2





## Iris Room Diagram #3



Iris											
Room/Section	WxL	Sq. Ft	Banquet	Reception	Theatre	Classroom	U-Shape	Hollow Square	Boardroom	Exhibit 8x10	Exhibit 10x10
Full Iris	53' x 124'	6,572	547	657	729	274	188	158	158	41	33
Section A	44' x 24'	1,056	88	106	117	44	30	25	25	7	5
Section B	44' x 20'	880	73	88	98	37	25	21	21	6	4
Section C	53' x 80'	4,240	353	424	471	177	121	102	102	27	21
Sections A & B	44' x 44'	1,936	161	194	215	81	55	46	46	12	10



## Rose Room Seating Diagram

